

JABRA WAVE

Bluetooth Headset

Works with any **Bluetooth** enabled phone

DATASHEET



Immerse yourself in incredibly clear sound

The Jabra WAVE *Bluetooth*[®] headset always looks and feels great. When you put it on, you can wave goodbye to noise. Powerful wind-noise reduction technology ensures clear hands-free conversation in all conditions, while HD Voice* lets you hear every word with pristine clarity. This exceptional sound quality can also be appreciated when you enjoy streaming your favorite multimedia - GPS, music, and podcasts - directly from your Bluetooth® device to your headset. There's no need to choose just one device to stay connected to, since with Multiuse™, you'll be able to connect to two active Bluetooth® devices simultaneously. You will enjoy a truly wireless experience with Voice Guidance, which lets you know your headset's battery and connection status without having to touch your phone.

Jabra WAVE is exceptionally comfortable, since its classic behind-the-ear style makes it perfect to wear all day. Wear it to work, to walk or in the car, and enjoy crystal clear hands-free conversations wherever you are.





Reasons to choose the Jabra WAVE

- Stream multimedia GPS, music & podcasts
- Spoken battery and connection status
- HD Voice* for better sound experience
- * Phone & network dependent








reddot design award winner 2011







Charge your headset

While charging the headset, the battery indicator will show solid red. When the headset is charged, the battery indicator will turn solid green and turn off after 5 minutes. Charging time is approximately 3 hours.

Turning your headset on and off

Slide the "on/off" button to turn the headset on or off. If on, the StatusDiplay $^{\text{IM}}$ will light up.

Pairing the headset with your phone

First time pairing: When you turn on your Jabra WAVE for the first time, the headset will automatically start up in pairing mode and show a flashing blue light. For later, pairing turn your headset on, press and hold the answer/end button until the Bluetooth indicator flashes blue. Activate Bluetooth on the phone and set your phone to search for Bluetooth devices and select Jabra WAVE. Press 'Yes' or 'OK' on the phone and if asked for a PIN code, confirm with PIN code 0000 (4 zeros).

Voice Guidance

Connection Voice Guidance

When your headset has successfully established connection with your phone and is ready to be used, the Jabra Voice Guidance will say "connected".

Battery Low Voice Guidance

When your headset has battery for less than 30 minutes, the Jabra Voice Guidance will say "low battery". This message will be repeated in 10 minutes intervals.

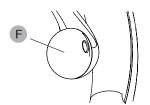
Using your headset

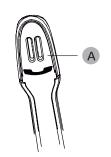
Answer a call – Tap the answer/end button on your headset. End a call – Tap the answer/end button to end an active call. For extra windy situations, Jabra supplies a wind sock that improves the wind noise reduction even further.

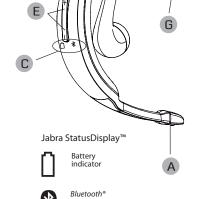
Wearing style

The Jabra WAVE behind-the-ear wearing style allows you to wear the headset on both ears simply by twisting the eargel to fit the left or right ear. The eargel comes in two sizes to ensure a good fit for all.

Jabra WAVE was launched with HD Voice and A2DP in October 2011







B

A Answer/end button

B On/off slider button

C StatusDisplay™ Shows battery and connection status D Charging socket

connection indicator

E Volume up/down

F Jabra Comfort Eargel™

G Wind sock

Features and Specifications

- Behind the ear wearing style offers great comfort and discreet look
- 2. 3 layer wind noise protection ensures quality sound on the go
- 3. Voice Guidance informs you about connection status and low battery when convenient
- 4. Stream multimedia GPS, music & podcasts from your device
- 5. HD Voice* for better sound experience
- 6. Crystal clear sound via Digital Signal Processing
- 7. Up to 6 hours talk time and up to 8 days standby time
- 8. Lightweight weighs only 13g
- Wear it with your preferred eargel size. Two sizes are provided for individual comfort
- 10. L 100 x H 45 x T 12 mm (L 3.9 x H 1.8 x T 0.5 in)
- 11. Bluetooth technology clear sound with Bluetooth 3.0 +
- 12. First time pairing is automatic to ensure ease of use
- 13. Features Multiuse™, answer/end, redial and voice dialing*
- 14. Charging plug: USB Micro-B, 5-pin

Freephone customer support numbers:

Denmark Finland Italy Norway Spain Sweden Phone: 70252272 Phone: 00800 722 52272 Phone: 800 786543 Phone: 800 61272

pain Phone: 900 984 542 weden Phone: 020792522 K Phone: 0800 0327026 E-mail: support.no@jabra.com E-mail: support.no@jabra.com E-mail: support.it@jabra.com E-mail: support.no@jabra.com E-mail: support.es@jabra.com E-mail: support.uk@jabra.com

^{*} Phone & network dependent